# **ENERGY SECTOR**





# THREE-PHASE ENERGY METERS WM3-6 & WM3M6

- THREE-PHASE DIRECT CONNECTED DIN-RAIL MOUNTING METER.
- CLASS 1 FOR ACTIVE ENERGY AND CLASS 2 FOR REACTIVE ENERGY.
- MAXIMUM CURRENT **65 A** (I<sub>max</sub>).
- IR STANDARD COMMUNICATION,
- OPTIONAL MODULES: RS485, M-BUS COMM., TARIFF INPUT, PULSE OUTPUT.





### **FEATURES**

- Three phase direct connected DIN-rail mounting meter.
- Class 1 for active energy according to EN 62053-21 and MID approval (option) WM3M6 for class B according to EN 50470-3.
- o Class 2 for reactive energy according to EN 62053-23.
- Bidirectional energy measurement (import/export).
- o Maximum current 65 A (I<sub>max</sub>).
- o Basic current 5 A (I<sub>h</sub>).
- $\circ$  Reference voltage 3x230 V/400 V (U<sub>n</sub>).
- o Voltage operating range (-20 % ... +15 %)  $U_n$ .
- o Reference frequencies 50 Hz and 60 Hz.
- o Power consumption voltage circuit < 8 VA at  $U_n$  per phase.
- $\circ$  Power consumption current circuit < 0.8 VA at  $I_b$  per phase.
- Temperature range climatic condition as indoor meter according EN 50470.
- O Display 7+1 digit (100 Wh resolution).
- o Multifunctional front red LED.
- LED constant 1000 imp/kWh.
- o IR serial communication.
- o Measurements of:
  - power (active/reactive/apparent)
  - energy (active/reactive/apparent, each phase and total),
  - · voltage for each phase,
  - current for each phase,
  - phase to phase voltage
  - phase to phase angle,
  - frequency,
  - power factor (for each phase and total),
  - power angle (for each phase and total),
  - active tariff (option),
  - THD of voltage,
  - THD of current.
- Pulse output according to EN 62053-31 (option).
- o Tariff input (option).
- o RS485 Serial communication (option).
- o M-bus Serial communication (option).
- DIN-rail mounting according to EN 60715.
- o Sealable terminal cover.
- o 3 DIN modules width.

# **DESCRIPTION**

The meters WM3-6 and WM3M6 (MID certified) are intended for energy measurements in three-phase electrical power network and can be used in residential, industrial and utility applications. Meter measures energy directly in 4-wire networks according to the principle of fast sampling of voltage and current signals. A built-in microprocessor measures power (active/reactive/apparent), energy (active/reactive/apparent), current, voltage, frequency, power factor, power angle and frequency for each phase and total sum, THD of voltage and THD of current.

Microprocessor also controls LCD, LED, IR communication and optional extensions.

Connecting terminals can be sealed up against nonauthorised access with protection covers. They are built to be fastened according to EN 60715 standard.

Meter has built-in optical (IR) communication port on the side as a standard. Special WM-USB adapter (size 1 DIN module) can easily be attached to it. It can be used for direct communication with a PC to change settings of devices without any communication installed.

Optional the meter can be equipped with the following communications:

- RS485 serial communication with the MODBUS protocol.
- M-bus serial communication, which enables data transmission and thus connection of the measuring places into the network for the control and management with energy.
- Tariff input. Tariff input provides measurement of two tariffs for selected energy registers.
- A built-in pulse output (option). It is designed for sending data to the devices for checking and monitoring consumed energy.

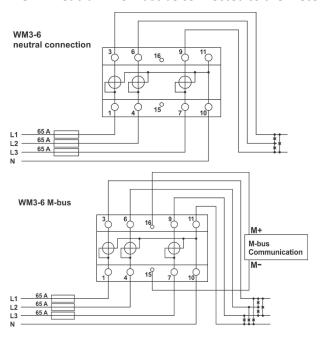


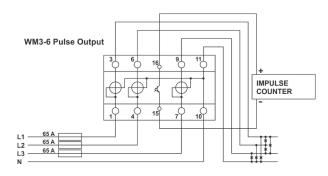
On the housing there are only two terminals, thus only one functional extension is possible (serial communication, tariff input, pulse output).

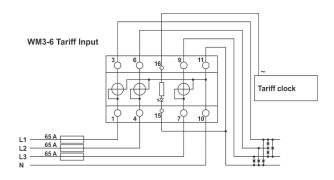
### **INSTALLATION**

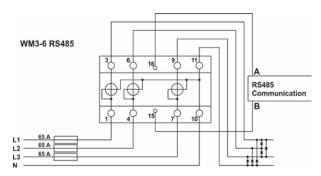
See figures below.

### NOTE: Neutral wire must be connected to the meter.









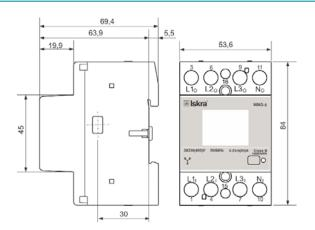
# **Connection of modules:**

Meter can be equipped with different modules. Table below is showing equipped combinations.

Auxiliary terminal	15	16
M-Bus	M-	M+
Pulse output	SO-	SO+
Tariff input	AC2	AC1
RS485*	В	А

\*It is recommended to use ferrite bead on communication line RS485 (two turns) to reduce radiated emission.

### **DIMENSIONAL DRAWINGS**



# **TECHNICAL DATA**

Rail mounting according DIN EN60715.

# Mechanical characteristics of input:

# Main inputs

Contacts capacity:

Rigid (flexible) 1.5 mm<sup>2</sup> ... 25 (16) mm<sup>2</sup>

Connection screws:

Recommended / Max torque: 3/3.5 Nm (PZ2)

Length or removed isolation:

10 mm

### Optional modules

Contact capacity:

1 mm<sup>2</sup>... 2.5 mm<sup>2</sup>

Screws: Recommended/Max torque: 0.7/0.8Nm (PZ1)

**M3** 

Length or removed isolation:

8 mm



# Measurina input:

three phase (4u) Type: Reference current (I<sub>ref</sub>): 5 A Maximum current ( $I_{max}$ ): 65 A Minimum current ( $I_{min}$ ): 0.25 A Transitional current (I<sub>tr</sub>): 0.5 A Starting current: 20 mA Power consumption at I<sub>ref</sub>: < 0.1 VA

Nominal voltage  $(U_n)$ :

3x230 V/400 V (-20 %...+15 %)

Power consumption per phase at  $U_n$ : 50 Hz and 60 Hz Nominal frequency  $(f_n)$ : Minimum measuring time: 10 s

### Accuracy:

# Active energy:

- class 1 EN 62053-21
- class B EN 50470-3
- $\pm 1.5~\%$  from  $I_{min}$  to  $I_{tr}$
- ±1 % from I<sub>tr</sub> to I<sub>max</sub>

# Reactive, Apparent energy:

- class 2 EN 62053-23
- ±2.5 % from I<sub>min</sub>to I<sub>tr</sub>
- $\pm 2$  % from  $I_{tr}$  to  $I_{max}$

### Voltage:

±1 % of measured value

### Current:

- $\pm 1$  % of  $I_{ref}$  from  $I_{st}$  to  $I_{ref}$
- $\pm 1$  % of measured value from  $I_{ref}$  to  $I_{max}$

### Active Power:

- $\pm 1\%$  of nominal power ( $U_n * I_{ref}$ ) from  $I_{st}$  to  $I_{ref}$
- $\pm 1$  % of measured value from  $I_{ref}$  to  $I_{max}$

### Reactive, Apparent power:

- $\pm 2\%$  of nominal power from  $I_{st}$  to  $I_{ref}$
- ±2 % of measured value from I<sub>ref</sub> to I<sub>max</sub>

### Frequency:

• ±0.5 % of measured value

### LCD:

Number of digits: 8(7+1)Height of digits: 4.52 mm

### LED:

Colour: red Pulse rate: 1000 imp/kWh no load indication LED on:

### Pulse output (option):

Pulse rate: 1000 imp/kWh 32 ms ± 2 ms Pulse duration: Rated voltage DC: 27 V max Switched current: 27 mA max Standard: EN 62053-31 (A&B)

### M-BUS Serial communication (option):

Type: M-bus

Speed:

300 bit/s to 9600 bit/s (default 2400 bits/s)

Protocol: M-bus Address: 0 – (default)

# RS485 Serial communication (option):

RS485

Speed:

1200 bit/s to 19200 bit/s (default 19200 bit/s)

Frame: 8. N. 2 Protocol: **MODBUS RTU** Address: 33 – (default)

# **Optical communication:**

Connection: via WM-USB adapter Speed: 19200 bit/s 8. N. 2 Frame: Protocol: **MODBUS RTU** Address: Remark: All settings are fixed

# **Tariff input (option):**

Rated voltage: 230 V (-20 %...+15 %) Input resistance: 450 kΩ

# **Ambient conditions and Safety:**

According standards for indoor active energy meters. Temperature and climatic condition according to EN 62052-11:

Dust/water protection IP50 (For IP51 it should be installed in appropriate cabinet.)

-25°C... +55°C Operating temp. range: Storage temp. range -40 °C... +70°C

Enclosure material:

self-extinguish complying UL94 V

Indoor meter: yes Degree of pollution: 2 Protection class: Ш Installation category 300 V<sub>rms</sub> cat.III

Standard: IEC 62052-31 Mechanical environment: M1 Electromagnetic environment: **Humidity:** non condensing Weight (with packaging): 216 g (230 g) DIN Rail 35 mm Installation:

Dimensions (W x H x D):

53.6 mm x 84 mm x 64 mm (69 mm)

Package dimensions (W x H x D):

57 mm x 93 mm x 85 mm

Colour: **RAL 7035** 



# **EU DIRECTIVES CONFORMITY**

# WM3M6 MID certified meters

MID approval applies to non-resettable active energy counters.

EU Directive on Measuring Instruments 2014/32/EU.

EU Directive on EMC 2014/30/EU.

EU Directive on Low Voltage 2014/35/EU.

EC Directive WEEE 2002/96/EC.

# **DISPOSAL**



It is forbidden to deposit electrical and electronic equipment as municipal waste. The manufacturer or provider shall take waste equipment free of charge.

# **ORDERING CODE**

022433920001	WM3-6 230PB	WM3-6 230 energy meter 65A, IR, PO, bidirectional, 3M
022433920002	WM3-6 230TB	WM3-6 230 energy meter 65A, IR, TI, bidirectional, 3M
022433920003	WM3-6 230DB	WM3-6 230 energy meter 65A, IR, RS485, bidirectional, 3M
022433920004	WM3-6 230LB	WM3-6 230 energy meter 65A, IR, M-bus, bidirectional, 3M
022433920101	WM3M6 230PB	WM3M6 MID 230 energy meter 65A, IR, PO, bidirectional, 3M
022433920102	WM3M6 230TB	WM3M6 MID 230 energy meter 65A, IR, TI, bidirectional, 3M
022433920103	WM3M6 230DB	WM3M6 MID 230 energy meter 65A, IR, RS485, bidirectional, 3M
022433920104	WM3M6 230LB	WM3M6 MID 230 energy meter 65A, IR, M-bus, bidirectional, 3M

# **DICTIONARY:**

RMS Root Mean Square
PO Pulse output
TI Tariff input

PA Power angle (between current and voltage)

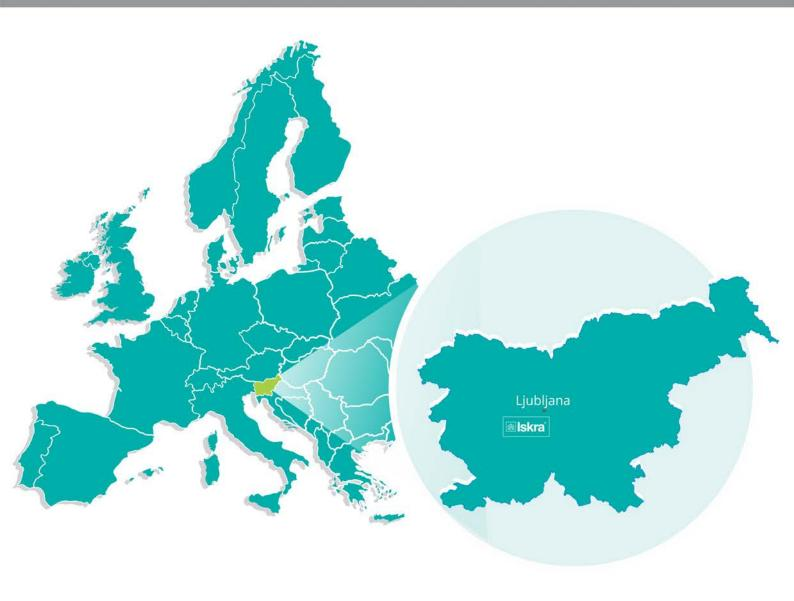
PF Power factor

THD Total harmonic distortion

MODBUS Industrial protocol for data transmission
MiQen ISKRA setting and acquisition Software

AC Alternating quantity

IR Infrared (optical) communication



### Iskra, d.o.o. **BU** Ljubljana

Stegne 21 SI-1000, Ljubljana Phone: +386 1 513 10 00

# Iskra IP, d.o.o.

Vajdova ulica 71 SI-8333, Semič Phone: +386 7 384 94 54

### Iskra Sistemi - M dooel

Ul, Dame Gruev br. 16/5 kat 1000, Skopje Phone: +389 75 444 498

### Iskra, d.o.o. **BU Capacitors**

Vajdova ulica 71 SI-8333, Semič Phone: +386 7 38 49 200

# Iskra STIK, d.o.o.

Ljubljanska cesta 24a SI-4000, Kranj Phone: +386 4 237 22 33

### Iskra Commerce, d.o.o.

Hadži Nikole Živkoviča br. 2 11000, Beograd Phone: +381 11 328 10 41

### Iskra, d.o.o. **BU MIS**

Ljubljanska c. 24a SI-4000 , Kranj Phone: +386 4 237 21 12

# Iskra Lotrič, d.o.o.

Ljubljanska c. 24a SI-4000, Kranj Phone: +386 4 237 21 12

# Iskra Hong Kong Ltd.

33 Canton Road, T.S.T. 1705, China HK City Phone: +852 273 00 917

# Iskra, d.o.o. **BU Batteries & Potentiometers**

Šentvid pri Stični 108 SI-1296, Šentvid pri Stični Phone: +386 1 780 08 00

# Iskra ODM, d.o.o.

Ljubljanska c. 24a SI-4000, Kranj Phone: +386 4 237 21 12

### ISKRA ELECTRONICS GmbH

Südliche Münchner Str. 55 82031 Grünwald Deutschland

### Iskra, d.o.o. **BU Electroplating** Glinek 5

SI-1291 , Škofljica Phone: +386 1 366 80 50

# Iskra Tela L, d.o.o.

Omladinska 66 78250 , Laktaši Phone: +387 51 535 890

